## SANCREA



sancreayachts.com



# SAN REA

#### **BRAND VISION**

By combining quality, comfort and beauty we redefining the luxury on the water to create memories which transforms to unforgettable experiences. Our yachts with sophisticated design create social areas where you and your family and friends can feel the sea at luxury level and spend quality time on board. We craft our yachts by merging modern and sporty lines with functionality to create winners in the market. Precise engineering, construction and seaworthiness are the foundations of our shipyard.



#### UNFORGETTABLE

#### EXPERINCE.

Sancrea 33 is a beautifully designed day boat which provides luxurious, relaxing space throughout the intelligent cockpit layout. Its performance hull is seaworthy, safe and easy to drive. The most notable feature is the versatility of the cockpit. With the sleek and stylish hardtop, stunning opening side balconies and plus hidden outboard engines with the sunpads on the top is a boat that's just ready for anything.



# Beautifully designed day boat which



Sancrea 33 is a beautifully designed day boat which provides luxurious, relaxing space throughout the intelligent cockpit layout. Its performance hull is seaworthy, safe and easy to drive. The most notable feature is the versatility of the cockpit. With the sleek and stylish hardtop-





Stunning opening side balconies and plus hidden outboard engines with the sunpads on the top is a boat that's just ready for anything.







On your long weekends, the seating area below deck can also be used as a double berth, plus with a bathroon that has everything that you need.



## HARMONY OF AESTHETIC FORMS WITH DESIGN



 $With Sancrea\,33\,you\,can\,prepare\,yourself\,not\,only\,for\,a\,day\,tour\,but\,also\,for\,ideal\,weekend$ 





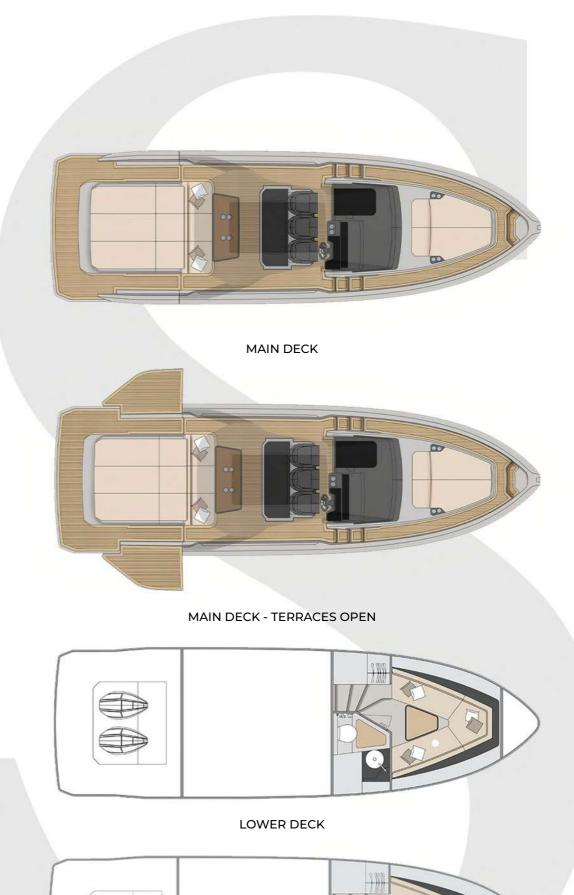
### UNLIMITED POWER MEETS UNPRECEDENTED PRECISION

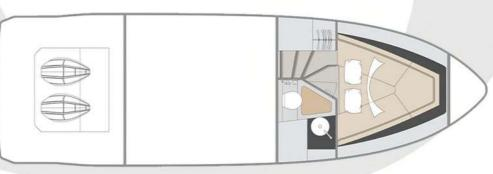


Length overall	10,49 mt (34,41 ft)
Hull length	10,11 mt (33,16 ft)
Beam max	3,12 mt (10,23 ft)
Draft (incl. props)	0,9 mt (2,95 ft)
Dry weight	5,5 tons
Fuel capacity	900 lt
Fresh water capacity	175 lt
Grey water capacity	100 lt

Passenger max	8
Cabins	1
Berths	2
Head compartments	1
Hull	Sancrea Yachts
Design	Abbasli Design
CE Category	В
Engines	2x Mercury Verado 300








LOWER DECK - FRONT BED

## WHERE OUR STORY BEGINS



**ALUMINIUM CONSTRUCTION** The aluminium construction provides a high degree of stiffness which makes our alu boats rigid with exceptional properties of strength and resistance. Our masters in the shipyard building aluminium boats by hand with precise engineering. in addition to that aluminium boats are very sustainable both for greener future and are remarkably resistant to corrosion, osmosis and structural fatigue.









SANCREA YACHTS